








FROM INSPIRATION TO REALITY, THE MODERNVU IS YOURS.


ModernVu windows allow you to expand the view of your world outside throughout the changing seasons.


Engineered for strength and long-lasting performance against the harshest elements that may challenge your home. ModernVu is custom designed and crafted from architecturally enhanced Aluminum, offering both durability and sleek appearance that can be shaped and combined to meet your window needs and truly turn your Inspiration into Reality.

















THE QUAKER DIFFERENCE



WHAT IS THE QUAKER DIFFERENCE?



It is a standard of quality, engineering, craftsmanship and innovation that Quaker builds into every window and door. It is that attention to detail and manufacturing excellence that distinguishes Quaker from all other window and door companies in America. It is providing more than windows and doors, it's providing the "Right Solution" to our customers. That's the "Quaker Difference".

SOME OF THE QUAKER DIFFERENCES INCLUDE...

Architectural Design – ModernVu windows have been designed and engineered to maximize superior performance of the aluminum. This means bigger, taller and stronger windows and doors that perform to rigid architectural standards allowing you to create the perfect look without compromising on performance.

Frame Construction – ModernVu has reset the standard when it comes to frame construction strength and durability. With a full 31/4" frame depth, ModernVu utilizes a mitered frame and corner key system that securely squares and locks the frame tight for unrivaled performance. Each corner is additionally injected with silicone creating a rigid water-tight seal.

New Construction Residential
Design — Builders and
Homeowners alike love that
ModernVu windows are
manufactured with an integral miter
cut nail fin that surrounds the entire
unit. This means no gaps or
uneven fins ensuring an installation
friendly, secure tight fit into each
window opening.

Water Management -

Channeling any encroaching water away from the inside and back out of the house is an essential part of any window system. The ModernVu series has been designed to incorporate an internal water management and weep system, which safely channels any water away from the unit and the interior of your home.

Color Flexibility and Paint
Performance – Quaker has one
of the largest state-of-the art
aluminum window powder paint
facilities in the United States. This
not only enables Quaker to offer
the ultimate in color flexibility (see
page 23), but also ensures each
window's finish is of the highest
quality and durability.

Thermal Performance –

Traditionally, aluminum windows and doors were not known for their thermal performance, but Quaker has changed all of that. With its architecturally enhanced aluminum frame design, ModernVu minimizes the effects of thermal transfer. Combine that with the optimal glass combination for your part of the country and you can see thermal performance results as much as 20% better than older generation aluminum windows.

Glass Combinations – Quaker offers a wide range of energyefficient glass packages (see page 21) to satisfy your requirements. The ModernVu design accommodates insulated glass from 1" to 1-3/8" thick. With a 1" glass system, the ModernVu ensures design flexibility and superior thermal performance. The 1-3/8" system, gives you all that performance, plus superior sound deadening qualities utilizing laminated glass and a larger air space cavity. No matter which glass thickness or options you select, you can be assured of the same uniform look throughout your home.



Roto Handles



Roto Finishes



Standard Satin/Brushed Nickel

Push Out Handles



Push Out Finishes



Standard Satin/Brushed Black

Standard Features and Benefits

- 3-1/4" architecturally enhanced aluminum frame
- 1" insulating glass for optimal energy efficiency
- Multi-point locking system for ease of operation, added safety and greater aesthetic appeal (Crank-Out style)
- Cam turn handle hardware (Push-out style)
- Adjustable roto crank-out hardware
- Integral Nailing Fin
- Full screen with BetterVue screen mesh standard for crank out models
- Wicket screen with aluminum screen wire standard for push out models

Options

- Structural Mullions
- Grids Internal or Simulated Divided Lites (SDL)
- Multiple glazing packages and Finish options
- 1-3/8" glazing pocket for enhanced sound attenuation
- Impact tested with special glazing

ModernVu (Minimum and Maximum) **Casement Thermal Aluminum Windows**

	Roto Model	Push Out Model
Maximum width	48"*	36"
Maximum height	96"*	72"
Minimum width	18"	14"
Minimum height	24"	18"

^{*} Maximum width and height cannot be used together. Width and height, when added together, cannot

Casement Energy performance

	U-Value	SHGC
EnergyBasic	0.43	0.29
Energy3S	0.42	0.20
EnergyPlus	0.39	0.29
EnergyMAX	0.39	0.19
EnergyEnhanced	Pending	Pending

ModernVu (Minimum and Maximum) Awning Thermal Aluminum Windows

	Roto Model	Push Out Model
Maximum width	72"*	72"
Maximum height	84"	48"
Minimum width	22-5/8"	14"
Minimum height	22"	14"

^{*} Maximum width and height cannot be used together. Width and height, when added together, cannot

Awning Energy performance

	U-Value	SHGC
EnergyBasic	0.43	0.29
Energy3S	0.42	0.20
EnergyPlus	0.40	0.29
EnergyMAX	0.39	0.19
EnergyEnhanced	Pending	Pending



- 1" insulating glass for added energy efficiency
- Extended sizes allow for larger viewing areas
- Narrow sightlines for increased viewing area

Options

- Grids Internal or Simulated Divided Lites (SDL)
- Multiple glazing packages and Finish options
- 1-3/8" glazing pocket for enhanced sound attenuation
- Impact tested with special glazing

ModernVu (Minimum and Picture Thermal Aluminu	

MODERNVU PICTURE WINDOWS FEATURES AND BENEFITS

Maximum width	120″*
Minimum height	120"*
Minimum width	12"
Minimum height	10"

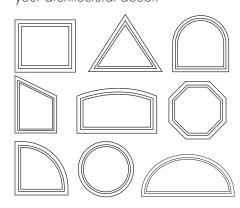
^{*} Maximum width and height cannot be used together. Width and height, when added together, cannot

Picture Window Energy performance

0.36
0.24
0.35
0.23
Pending

GEOMETRIC PICTURE **WINDOWS**

ModernVu windows are made from extruded Aluminum with a high ratio of strength-to-weight allowing the material to be easily shaped to satisfy your architectural decor.



SLIDING GLASS DOORS AND FRENCH DOORS FEATURES

MODERNVU SLIDING GLASS PATIO DOORS



Available Color Finishes







Satin/Brushed

Standard Features and Benefits

- Panels 2, 3 and 4 panel configurations available
- Architecturally enhanced aluminum
- Steel rollers for ease of operation
- Internal weep system for effective water
- Anodized threshold with 1-9/16" sill
- D-loop handle set with thumb latch and
- Sliding screen with BetterVue mesh
- Available with or without Nailing Fin

Options

- Upgrade to premium 2" roller system for superior gliding operation
- ADA thumb latch hardware
- Flush handle hardware
- Impact glass where building codes necessitate
- Door and window combinations available for incomparable views
- Footbolt

ModernVu (Minimum and Maximum) Sliding Glass Patio Door Sizing

	2-Panel	3-Panel	4-Panel
Max. width	120″	180″	240"
Max. height	120"	120″	120″
Min. width	48"	76-3/8"	100-1/16"
Min. height	48"	48"	48"

Sliding Glass Patio Door Thermal Performance

	U-Value	SHGC
EnergyBasic	0.40	0.32
Energy3S	0.40	0.21
EnergyPlus	0.35	0.32
EnergyMAX	0.35	0.21
EnergyEnhanced	Pending	Pending

MODERNVU TERRACE PATIO DOORS

Standard Features and Benefits

• Inswing or Outswing models • Architecturally enhanced aluminum

• Adjustable hinge systems add to

• 5-point locking system for added security

• Door won't sag with heavy-duty corner

• Stylish lock and turn-key handle set

• Sidelites/transoms with matching

operational ease

• 2-way adjustable hinge

key system

Options

ADA sill

No Nailing Fin

Hardware Choices



Available Color Finishes



Standard

Faux Oil

Oil Rubbed Rubbed Bronze Bronze/Brass



Rustic Umber

Brushed Nickel







sightlines

• Surface mounted closure

• 3-way adjustable hinge

• Impact glass where building codes necessitate

• Door and window combinations available for incomparable views

Keyed alike hardware for multiple doors

ModernVu (Minimum and Maximum) Terrace Patio Door Sizing

	1-Panel	2-Panel
Maximum width	48"	84"
Maximum height	120″	120″
Minimum width	24"	48"
Minimum height	72"	72"

Terrace Patio Door Thermal Performance

	U-Value	SHGC
EnergyBasic	0.41	0.28
Energy3S	0.37	0.19
EnergyPlus	0.36	0.28
EnergyMAX	0.37	0.19
EnergyEnhanced	Pending	Pending

MODERNVU GLASS PACKAGES



Unrivaled Glass Performance

ModernVu windows and doors have an energy-efficient glass package to satisfy every home, in every city, every state - regardless of your climate challenges. Selecting the right glass package for your home will heighten energy-efficiency and provide you with a more consistent level of comfort throughout the year

The Energy Series Glass Packages include —

ENERGYBASIC

Our basic Low-E provides as much as 30% better U-Value and Solar Heat Gain coverage than clear glass.

ENERGY3S

Comparable to our EnergyBasic, yet delivers Solar Heat Gains 25-30% better

ENERGY PLUS

An upgraded Low-E system that excels against U-V rays, and extends energy-efficiency up to 15%.

ENERGYMAX

If low U-Values and Solar Heat Gains are an absolute must, this glass system maximizes your coverage.

ENERGY Enhanced

Elevates both comfort and views. Special Low-E enhances energy-efficiency and reduces glare, presenting a near HD appearance. Plus, your glass is kept clean naturally with the addition of Neat+ Low Maintenance glass.

Also Try

- EnergyObscure Designed for areas needing the utmost in privacy
- Tempered Glass for safety
- Laminated Glass for safety and sound attenuation
- Impact Glass for coastal areas that mandate paramount
- Bronze, Gray, Blue and Green Tinted Glass


Or ask about other custom glass choices

Impact Protection

Quaker has designed our ModernVu Series to offer an Impact Window option to meet nationally recognized impact


Impact products are specially glazed and structurally reinforced to meet or exceed codes mandated for areas where violent high wind conditions and wind-borne debris may occur.

All ModernVu windows and doors are certified to meet nationally recognized Impact standards.



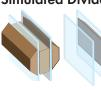
OPTIONAL GRID CHOICES

Grids Between the Glass




Decorative internal muntins add a distinct style to your windows. Because they are inside the glass, they are dust and maintenance free.

Simulated Divided Lites



Truly enhance your ModernVu windows with Simulated Divided Lites (SDL). SDL's, with their 3-dimensional feel, simulate individual glass panes (divided lites) for a decorative and distinct impression



GREEN NOW FOR A BETTER TOMORROW

At Quaker Windows & Doors, thinking Green is nothing new to us. We're very proud to say we've been offering positive, environmental products for decades — including our recycling initiatives, our environmentally-safe powder paint and our innovative product designs that increase ventilation, thermal comfort, daylighting and energy performance levels.



THE VALUE OF ENERGY STAR® CERTIFIED PRODUCTS



As an Energy Star Partner, we offer all of the benefits that come with Energy Star qualified windows and doors – greater energy efficiency, lower fuel bills, improved home comfort, reduced condensation potential, decreased carbon footprints and protection against damaging

UV rays that affect interior fading of floors, carpets, and furniture.
While not all of our product/glass combinations meet Energy Star criteria, we're proud to assert that several do – a major feat for aluminum windows and doors and a great testimonial for our ModernVu Series.

A SPECTRUM OF COLOR



Rich Colors

When it comes to windows and doors, there is probably no feature more discussed than color.

The ModernVu Series of windows and doors removes that pressure by offering an unlimited selection of colors. Choose a deep rich hunter green, a soft charcoal

gray or a distinct Blue to enhance your home's design. Whatever you want - whatever your style - the ModernVu is the cure for the common color.

To help get you started, we have 38 "Quick Pick" colors from which to choose.

SolarLE

Keep your window and door exteriors cooler with optional SolarLE Paint, an additive that works much like Low-E in glass. SolarLE Paint is proven technology that has been adapted to work with windows. It diminishes surface temperatures as much as 15% by repelling excessive solar heat, reducing the possibility of thermal heat transfer through your windows and doors. Available with Textured Dark Espresso and Textured Black coatings.


The Environmental Choice

As part of our Green initiative, we employ only powder coat paint for our extruded aluminum exteriors. Powder-coatings emit nearly zero VOC's (Volatile Organic Compounds) into the air, and almost all of our over-spray is reclaimed thus eliminating waste. Powder Coat facilities are also more energy efficient, which contribute to the Department of Energy's Zero-Net Energy initiative.

IMPRESSIVES PALETTE OF COLORS



RESEMBLES COLORS



^{*} Note: Although every effort is made, printed colors may not accurately reflect the actual paint color. For an exact color match, please contact your Quaker dealer for an actual color sample. Quaker does not assume any responsibility for any misrepresentations of our colors.



MADE IN America

For more then 70 years, Quaker Windows & Doors has been manufacturing products in Freeburg, Missouri - right in the heartland of America. When it comes to windows and doors that truly set a home or building apart, Quaker has them. We offer that unique blend of design, quality craftsmanship, with state-of-the-art manufacturing technology to create the perfect solution for your home.









Learn More About Brighton Windows















www.QuakerResidentialWindows.com www.QuakerWindows.com 1-800-347-0438

Proudly made in America with Quaker Windows Innovation. Since 1949