## Decorative & Specialty Glass Collection







Welcome home the beauty of glass.





# Home begins at the door.

By choosing a Therma-Tru door system with decorative glass, you can create a beautiful, durable entrance that makes a statement – one that says you have high standards for style, quality and craftsmanship. Our wide array of glass designs, from simple to intricate, reflect the home design trends and homeowner desires of today and tomorrow.

With Therma-Tru glass, you can expect the quality and trust that can only come from the Therma-Tru brand. More building professionals put their trust in Therma-Tru, the preferred brand among builders and remodelers,\* because of its outstanding beauty, performance and durability. Entryways come to life with Therma-Tru glass and provide beauty and craftsmanship you can't find anywhere else.

### And doors come to life with Therma-Tru. glass.

- Numerous glass colors, textures, shapes and caming options complement any Therma-Tru door, and provide flexibility to match any homeowner's personal style.
- Our glass designs are researched in the market to ensure they are highly rated in consumer preference.
- We have decades of experience and technical know-how in creating quality glass designs that deliver optimal performance.
- Therma-Tru decorative glass is handcrafted and built with all-glass bevels for premium quality.
- Backed by a lifetime limited warranty when installed in a fiberglass door system to help ensure peace of mind should any issues arise during or after installation.
- All Low-E and clear glass panels are tempered to provide added safety.

\*Brand Use Studies, 2014 Builder and 2013 Remodeling magazines. Note: See your Therma-Tru seller or visit www.thermatru.com for details on limited warranties and exclusions. Cover, Top: Classic-Craft American Style Collection, Arborwatch Glass with SDLs, Door – CCA9300 Cover, Bottom Left: Zaha Glass Cover, Bottom Right: Classic-Craft Mahogany Collection, Borrassa Glass, Door – CCM81519 Left Page, Top Left: Fiber-Classic Mahogany Collection, Axis Glass, Door – FCM1652 ©TheHouseDesigners.com Left Page, Bottom: Arborwatch Glass





# Classic-Craft<sub>®</sub> Premium Entryways

Thanks to 13 exclusive decorative glass families and multiple sidelite and transom configurations, you'll find the ideal style to enhance any home when you select a Classic-Craft premium entryway. Close attention to detail produces truly distinctive designs that showcase and bring life to your entryway.

### Beautiful in every way.



**Classic-Craft** 

**Premium Glass** 

Standard Glass

- Classic-Craft glass is more than 10% wider," welcoming more light into the home and creating a distinctive entryway.
- Fiberglass lite frames are made with the same material as the door to blend seamlessly with the rest of the entryway when stained or painted.
- All Classic-Craft clear glass options are Low-E, providing long-term energy efficiency.
- All decorative and privacy glass options feature triple-pane construction that helps reduce outside noise while increasing energy efficiency.
- Any Therma-Tru glass added to a Classic-Craft entryway is covered by the same outstanding lifetime limited warranty.
- All Classic-Craft sidelites are flush-glazed. This process integrates the glass during the manufacturing process, eliminating the need for a separate lite frame and providing a high-performance weather seal.

\*Compared to other standard fiberglass doors.

Note: See your Therma-Tru seller or visit www.thermatru.com for details on limited warranties and exclusions.

Top: Classic-Craft Canvas Collection, Homeward Glass, Door - CCV9925, Sidelites - CCV911SL, Transom - HWRT



Classic-Craft American Style Collection, Villager Glass with SDLs, Door – CCA232, Sidelites – CCA3402SL, Transom – VGRT, Dentil Shelf

# 2

Shown with black nickel carning.

# Villager

Villager beautifully interprets the Craftsman chevron design with 1 bronze waterglass, 2 seeded glass,3 clear bevels, 4 gray artique glass and caming. Artistically authentic in every detail.



Note: Glass privacy ratings may be more or less than indicated, based on glass design and size of glass. Glass designs may differ from depiction due to size and hand craftsmanship of glass. See your Therma-Tru seller or visit www.thermatru.com for details on glass privacy ratings and designs.





Classic-Craft Canvas Collection, Homeward Glass, Door – CCV9925, Sidelites – CCV911SL, Transom – HWRT

Shown with black nickel carning.

# Homeward...

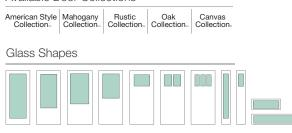
The balanced Mission-style pattern of Homeward invites light to cascade through its distinctive 1 clear bevels, 2 seeded glass and 3 gray artique glass. An ideal complement for a Transitional home design.

### Caming Options



### **Glass Privacy Rating**









Classic-Craft Canvas Collection, Arcadia Glass, Door – CCV45529, Sidelites – CCV109SL

# Arcadia

With its timeless petal design, Arcadia combines **1** gray baroque glass, **2** seeded glass, **3** clear curved bevels and caming for a distinctive display that evokes a simpler time.



Note: Glass privacy ratings may be more or less than indicated, based on glass design and size of glass. Glass designs may differ from depiction due to size and hand craftsmanship of glass. See your Therma-Tru seller or visit www.thermatru.com for details on glass privacy ratings and designs.

Arcadia.





Classic-Craft Rustic Collection, Augustine Glass, Door – CCR20537, Sidelites – CCR3400XNSL

# Augustine.

Augustine's swirl leaf design adds that touch of elegance. Made of round wrought iron and 1 granite glass for the ultimate in privacy, Augustine pays homage to classic English styling.

### Caming Option




Wrought Iron

### Glass Privacy Rating

(10

### Available Door Collections

American Style Collection <sub>™</sub>	Mahogany Collection	Rustic Collection	Oak Collection∞	Canvas Collection
Glass Shaj	oes			



Product images show exterior side of door.





# Ashurst...

Ashurst recalls the familiar feel of American-crafted sophistication. 1 Clear bevels, 2 double waterglass and caming come together to provide modest privacy with a traditional vibe.



Note: Augustine features lite frame with authentic wrought iron look in a black finish. Glass privacy ratings may be more or less than indicated, based on glass design and size of glass. Glass designs may differ from depiction due to size and hand craftsmanship of glass. See your Therma-Tru seller or visit www.thermatru.com for details on glass privacy ratings and designs.





Shown with black nickel carning.

Classic-Craft Mahogany Collection, Bella Glass, Door – CCM895B, Sidelites – CCM8004BSL

# Bella

As its name suggests, Bella's design is delicate and appealing, bringing together 1 clear bevels, 2 clear baroque glass, 3 rainglass, 4 seeded glass, 5 bronze waterglass and caming.

### Caming Options

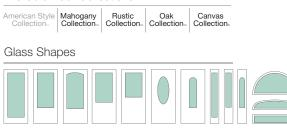




NICKEI Brus

### Glass Privacy Rating







Classic-Craft Canvas Collection, Arborwatch Glass, Door – CCV1414, Sidelites – CCV1423SL, Transom – ABRT




Shown with black nickel caming.

# NEW Arborwatch Available 2nd Quarter 2015

An eclectic interpretation of the Arts and Crafts movement, Arborwatch combines 1 narrow reed glass, 2 M seedy glass, 3 waterglass and caming in a symmetrical arrangement accented by 4 pale amber glass, 5 amber artique glass and 6 clear bevels to create a welcoming entryway suited for homes with Craftsman-style architectural elements.



Note: Glass privacy ratings may be more or less than indicated, based on glass design and size of glass. Glass designs may differ from depiction due to size and hand craftsmanship of glass. See your Therma-Tru seller or visit www.thermatru.com for details on glass privacy ratings and designs.





Classic-Craft Rustic Collection, Borrassa Glass, Door – CCR1528, Sidelites – CCR3400XHSL

# **NEW** Borrassa

A statement of strength and beauty, Borrassa combines linear and curved wrought iron with **1** hammered glass for the ultimate in privacy. Wrought iron decorative accents add an authentic Old World feel to this stately design.

### Caming Option

Shown with wrought iron.



Wrought Iron

1

### Glass Privacy Rating

(10

### Available Door Collections



Product images show exterior side of door.



Classic-Craft Oak Collection, Provincial Glass, Door – CC97, Sidelites – CC2040SL, Transom – CC420T



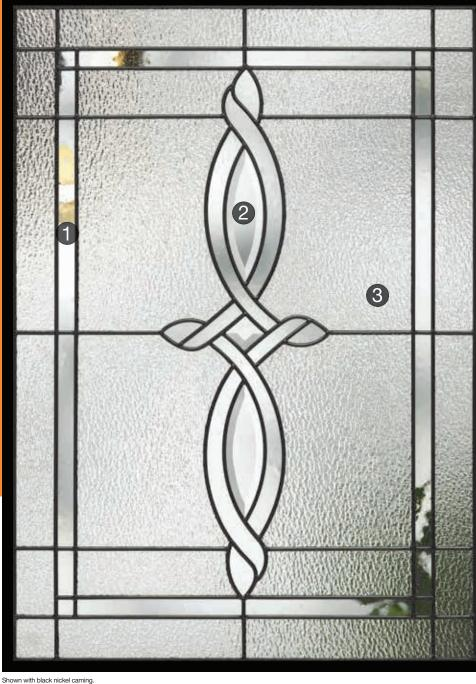
Shown with black nickel carning.

# **Provincial**

A unique diamond-based motif features 1 double waterglass, 2 clear bevels and caming surrounded by a (3) gray baroque glass border. Provincial captivates with stunning clarity.



Note: Borrassa features lite frame with authentic wrought iron look in a black finish. Glass privacy ratings may be more or less than indicated, based on glass design and size of glass. Glass designs may differ from depiction due to size and hand craftsmanship of glass. See your Therma-Tru seller or visit www.thermatru.com for details on glass privacy ratings and designs.





Classic-Craft Mahogany Collection, Longford Glass, Door – CCM703, Sidelites – CCM3303SL, Transom – LFET

# Longford

The traditional design of Longford integrates a hint of a Celtic knot with 1 seeded glass, 2 clear bevels, 3 granite glass and caming. A timeless design ideal for entries where modest privacy is desired.

### Caming Options

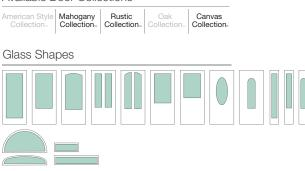




Black Nickel

### **Glass Privacy Rating**










Classic-Craft Oak Collection, Cambridge Glass, Door – CC96, Sidelites – CC2044SL

Shown with black nickel carning.

# Cambridge

Ornate and enchanting, Cambridge exhibits a traditional 19<sup>th</sup> century-inspired elegance with modest privacy using 1 crystalline glue chip glass, 2 clear curved bevels, 3 double waterglass and caming.



Note: Glass privacy ratings may be more or less than indicated, based on glass design and size of glass. Glass designs may differ from depiction due to size and hand craftsmanship of glass. See your Therma-Tru seller or visit www.thermatru.com for details on glass privacy ratings and designs.





Shown with black nickel carning.

Classic-Craft Rustic Collection, Zaha Glass, Door – CCR1851, Sidelites – CCR1851SL

# NEW Zaha

Structured right angles are offset by dynamic curves in this high-energy design. Zaha features 1 oceana and 2 seedy glass, 3 clear and 4 multifaceted bevels, and caming to create a refreshing and unexpected elegance that appeals to Contemporary home styles.

### Caming Options



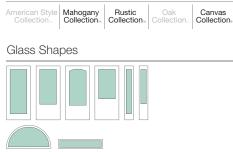
10

Glass Privacy Rating

3

1

```
Available Door Collections
```



Product images show exterior side of door.



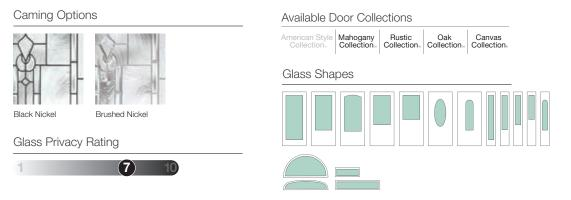
Classic-Craft Rustic Collection, Lucerna Glass, Door – CCR20022, Sidelites – CCR3412SL




Shown with black nickel carning.

# Lucerna®

Named for the beauty of light it reflects, Lucerna glass presents an elegant, updated fleur-de-lis pattern in a spectrum of 1 curved, 2 diamond and 3 rectangular bevels surrounded by smooth, swirling 4 barn wood and heavily textured 5 diamond border glass.



Note: Glass privacy ratings may be more or less than indicated, based on glass design and size of glass. Glass designs may differ from depiction due to size and hand craftsmanship of glass. See your Therma-Tru seller or visit www.thermatru.com for details on glass privacy ratings and designs.



# Fiber-Classic & Smooth-Star Doors

Therma-Tru<sub>\*</sub> Fiber-Classic and Smooth-Star doors offer a variety of decorative glass options designed to meet any taste. This selection is inspired by various home and architectural styles, from Victorian to Contemporary. And whether you need greater efficiency or privacy, there's an option to suit you.

### **Triple-Pane Construction**

All triple-pane decorative and privacy glass panels are enclosed between tempered glass, offering superior quality and thermal performance.

### Great style for any home.

- 16 decorative glass designs offer a look that matches any home and homeowner's style.
- Standard 22" glass width with a Lip-lite frame and flush-glazed options with 25"–27" glass width invite light into the home for a more brilliant interior.
- Low-E glass is available for internal blinds, divided lites and clear glass, providing exceptional energy efficiency.
- A wide variety of glass that meets ENERGY STAR<sup>®</sup> requirements is available.

Note: See your Therma-Tru seller or visit www.thermatru.com for details on ENERGY STAR qualified products. Top: Axis Glass

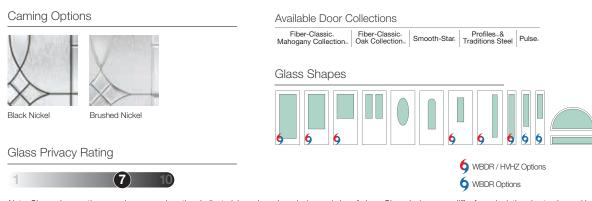




Smooth-Star, Blackstone Glass, Door – S6002, Sidelites – S6002SL

# Blackstone

Traditional English design meets 1 clear curved bevels, 2 rainglass and caming to create the distinctive styling of Blackstone. Entries get the best of both privacy and simple refinement.



Note: Glass privacy ratings may be more or less than indicated, based on glass design and size of glass. Glass designs may differ from depiction due to size and hand craftsmanship of glass. See your Therma-Tru seller or visit www.thermatru.com for details on glass privacy ratings and designs. For additional Wind-Borne Debris Region (WBDR) and High-Velocity Hurricane Zone (HVHZ) details, see page 40.

Shown with black nickel carning.





Shown with black nickel caming.

Smooth-Star, Crystalline Glass, Door – S916, Sidelites – S916SL

# **Crystalline**<sub>m</sub>

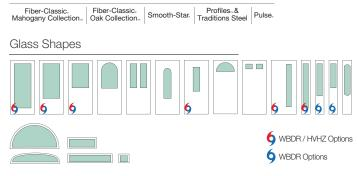
This time-honored design features geometric styling brought to life with 1 glue chip glass, 2 glue chip bevels, 3 clear bevels and caming. Offering modest privacy, Crystalline is a shining example of traditional decorative glass with lasting beauty.

### Caming Options



### **Glass Privacy Rating**





21



Shown with black nickel carning.

Smooth-Star, Sedona Art Glass, Door – S211-A, Sidelites – S139SL-A

# Sedona

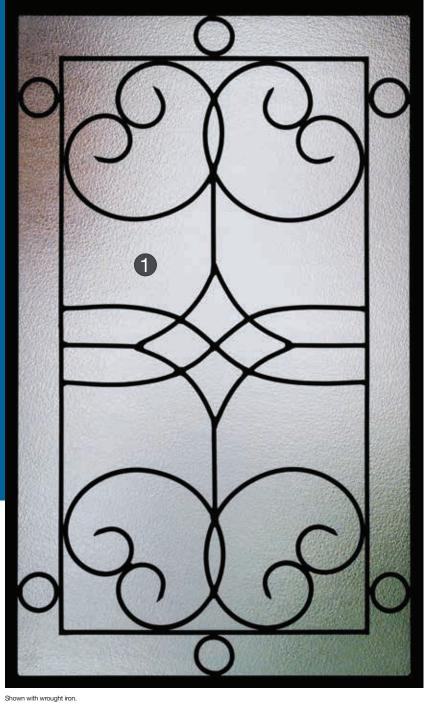
Art meets glass in Sedona where Arts and Crafts simplicity is designed with 1 slump glass, 2 clear bevels, 3 clear artique glass and caming. Sedona Art glass featuring ruby red granite glass is also available with black nickel caming.

2

3



Note: Glass privacy ratings may be more or less than indicated, based on glass design and size of glass. Glass designs may differ from depiction due to size and hand craftsmanship of glass. See your Therma-Tru seller or visit www.thermatru.com for details on glass privacy ratings and designs. For additional Wind-Borne Debris Region (WBDR) and High-Velocity Hurricane Zone (HVHZ) details, see page 40.





Fiber-Classic Oak Collection, Salinas Glass, Door – FC115, Sidelites – FC814SL

# Salinas

① Oceana glass and wrought iron come together to create a cheerful entry glass design that offers the ultimate in privacy with yesterday's charm.

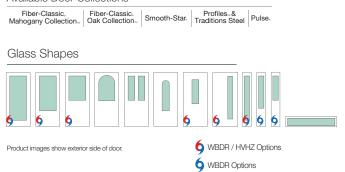
# Caming Option



Wrought Iron

### Glass Privacy Rating

(10







Fiber-Classic Oak Collection, Element Glass, Door – FC756; Sidelites – FC756LSL, FC756RSL; Transom – EMRT

# Element

Clean lines and contemporary styling make Element the ideal choice for entries with a modern aesthetic. Modest privacy is achieved with the 1 red and 2 white wispy glass surrounded by black nickel caming.



Note: Element glass is designed as a continuous configuration with left and right sidelites for a stunning mural-like entry door. The glass is shown photographed on a dark background to highlight the marble-like white wispy art glass. Glass privacy ratings may be more or less than indicated, based on glass design and size of glass. Glass designs may differ from depiction due to size and hand craftsmanship of glass. See your Therma-Tru seller or visit www.thermatru.com for details on glass privacy ratings and designs. For additional Wind-Borne Debris Region (WBDR) and High-Velocity Hurricane Zone (HVHZ) details, see page 40.






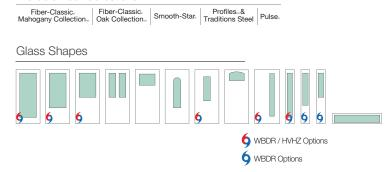
Fiber-Classic Mahogany Collection, Maple Park Glass, Door – FCM900, Sidelites – FCM812SL

# Maple Park

With hints of Mission style and the American Southwest, Maple Park provides a sophisticated appearance with 1 waterglass, 2 clear bevels, 3 granite glass and caming. The curved design adds unique appeal.

### Caming Options





25





Fiber-Classic Oak Collection, Avonlea Glass, Door – FC785, Sidelites – FC758SL, Transom – AVRT

# Avonlea.

Shown with black nickel carning.

The dainty leaf design seemingly grows upward in this elegant glass design. Light pours through Avonlea's (1) clear baroque glass and (2) bronze waterglass surrounded by black nickel caming.



Note: Glass privacy ratings may be more or less than indicated, based on glass design and size of glass. Glass designs may differ from depiction due to size and hand craftsmanship of glass. See your Therma-Tru seller or visit www.thermatru.com for details on glass privacy ratings and designs. For additional Wind-Borne Debris Region (WBDR) and High-Velocity Hurricane Zone (HVHZ) details, see page 40.





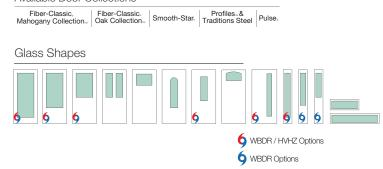
Fiber-Classic Oak Collection, Saratoga Glass, Door – FC909, Sidelites – FC905SL


# Saratoga

Saratoga evokes a certain urban sophistication while offering modest privacy with its 1 clear bevels, 2 diamond glass, 3 reed glass and caming. The geometric pattern bridges both modern and traditional designs.

### Caming Options







Smooth-Star, Arden Red Waterglass, Door – S701R, Sidelites – S9021RSL

# Arden

Shown with red waterglass and black nickel carning.


Reminiscent of historic leaded glass with modern sensibilities, Arden glass features an architectural pattern of smooth, wavy 1 frosted delta glass, lightly textured 2 chinchilla glass and elegant 3 diamond bevels with flexible options to customize accent glass textures and caming.



Note: Glass privacy ratings may be more or less than indicated, based on glass design and size of glass. Glass designs may differ from depiction due to size and hand craftsmanship of glass. See your Therma-Tru seller or visit www.thermatru.com for details on glass privacy ratings and designs. For additional Wind-Borne Debris Region (WBDR) and High-Velocity Hurricane Zone (HVHZ) details, see page 40.



28





Shown with brushed nickel carning.

Smooth-Star, Texas Star Glass, Door – S6073, Sidelites – S6073SL

# Texas Star

Beautifully crafted with 1 clear bevels, 2 curved bevels, 3 clear waterglass, 4 granite glass, 5 glue chip glass and brushed nickel caming, there's no mistaking the inspiration for this recognizable design. Strong, independent and all-American.

### Caming Option



Brushed Nickel

**Glass Privacy Rating** 



### Available Door Collections

Fiber-Classic. Mahogany Collection... 
 Fiber-Classic-Oak Collection...
 Smooth-Star.
 Profiles...& Traditions Steel
 Pulse.
 **Glass Shapes** 6 WBDR / HVHZ Options WBDR Options



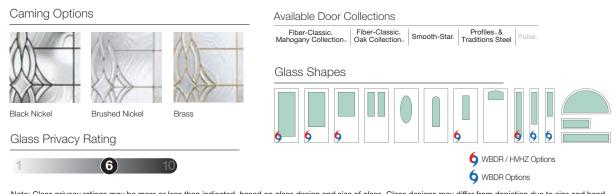


Fiber-Classic Oak Collection, Wellesley Glass, Door – FC125, Sidelites – FC104SL


# Wellesley

Shown with black nickel carning.

Simple yet charming, Wellesley's Victorian-inspired design uses 1 clear baroque glass, 2 clear curved bevels, 3 waterglass, 4 granite glass and caming to add beauty to any entry.



Note: Glass privacy ratings may be more or less than indicated, based on glass design and size of glass. Glass designs may differ from depiction due to size and hand craftsmanship of glass. See your Therma-Tru seller or visit www.thermatru.com for details on glass privacy ratings and designs. For additional Wind-Borne Debris Region (WBDR) and High-Velocity Hurricane Zone (HVHZ) details, see page 40.





Fiber-Classic Oak Collection, Concorde Glass, Door – FC912, Sidelites – FC912SL

# Concorde

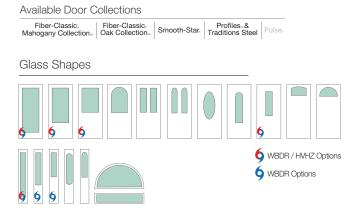
There's just something friendly about Concorde's cheery four-leaf design. 1 Glue chip glass, 2 clear curved bevels, 3 clear glass and caming make up its Old World charm.

### Caming Options



### Glass Privacy Rating









Fiber-Classic Oak Collection, Kensington Glass, Door – FC148, Sidelites – FC813SL

# Kensington

Kensington speaks European elegance while offering modest privacy with its 1 clear bevels, 2 glue chip glass, 3 granite glass and caming.



Note: Glass privacy ratings may be more or less than indicated, based on glass design and size of glass. Glass designs may differ from depiction due to size and hand craftsmanship of glass. See your Therma-Tru seller or visit www.thermatru.com for details on glass privacy ratings and designs.

For additional Wind-Borne Debris Region (WBDR) and High-Velocity Hurricane Zone (HVHZ) details, see page 40.

Shown with black nickel carning.





Fiber-Classic Oak Collection, Crystal Diamonds Glass, Door – FC757, Sidelites – FC810SL

# Crystal Diamonds

(9)10

Perfect for the place where friends and families meet. And with its **1** glue chip glass, **2** clear bevels and brass caming, Crystal Diamonds provides privacy with a welcoming touch.

Available Door Collections

6

### Caming Option



Brass

### Glass Privacy Rating

# Fiber-Classic, Fiber-Classic. Smooth-Star. Profiles..& Mahogany Collection... Oak Collection... Smooth-Star. Traditions Steel Pulse. Glass Shapes Image: Collection... Image: Collection...







Shown with black nickel carning.


### Pulse Ari, Axis Glass, Door – S83AX ©TheHouseDesigners.com

# NEW AXIS<sub>IM</sub> Available 2nd Quarter 2015

Simple and smart, Axis combines 1 narrow reed glass in horizontal and vertical arrangements to create stunning contrast and modest privacy. A vertical band of 2 clear glass bevels completes this linear design, ideal for Modern home styles.



Note: Glass privacy ratings may be more or less than indicated, based on glass design and size of glass. Glass designs may differ from depiction due to size and hand craftsmanship of glass. See your Therma-Tru seller or visit www.thermatru.com for details on glass privacy ratings and designs. For additional Wind-Borne Debris Region (WBDR) and High-Velocity Hurricane Zone (HVHZ) details, see page 40. 33





Fiber-Classic Oak Collection, Bevelline Glass, Door – 81962P, Sidelites – 81962PSL

# **Bevelline**<sub>TM</sub>

Bevelline glass features designs that create the look of fine-cut facet crystal.

10

### Glass Privacy Rating


0

Available Door Collections

Fiber-Classic. Mahogany Collection	Fiber-Classic Oak Collection	Smooth-Star.	Profiles& Traditions Steel	Puls
			1	

### Glass Shapes







Smooth-Star, Frosted Images Glass, Door – S206E, Sidelite – S289ESL

# Frosted Images

Delicate and ornate, Frosted Images offers a high privacy rating with an elegant aesthetic achieved with the simplicity of **1** white-frosted glass.







Smooth-Star, Screen Vented Lite, Door - S243

# Screen Vented Lites

Screen vented lites offer a built-in screen for ventilation, featuring a gliding operation and sash locking system.

### Available Door Collections

Smooth-Star. Profiles...& Traditions Steel

### **Glass Shapes**



Note: Glass privacy ratings may be more or less than indicated, based on glass design and size of glass. Glass designs may differ from depiction due to size and hand craftsmanship of glass. See your Therma-Tru seller or visit www.thermatru.com for details on glass privacy ratings and designs. For additional Wind-Borne Debris Region (WBDR) and High-Velocity Hurricane Zone (HVHZ) details, see page 40.

# Privacy Glass

#### Elegant designs with higher opacities.

All Therma-Tru. entry door collections and sidelites can be fitted with our four elegant privacy glass designs. Each of them enhances a home with privacy, peace of mind and the beauty of textured glass, while still allowing natural light to brighten the interior.

- Varying opacity levels range from 8 10.
- ENERGY STAR<sup>®</sup> qualified options provide excellent energy efficiency.



# Chord Glass

A vertical flowing pattern reminiscent of waves on the water.

#### Glass Privacy Rating



# Rainglass

An elegantly fashioned glass, featuring ripples of cascading water.

#### Glass Privacy Rating

8 10

- All privacy glass options are triple-pane, providing added security, thermal efficiency and reduced sound transmission.
- Triple-pane construction also allows for an easy-to-clean surface.
- All privacy glass is covered by a lifetime limited warranty when installed in a Therma-Tru fiberglass door system.



# Chinchilla Glass

A free-flowing configuration, presenting quiet lines and curves.

#### Glass Privacy Rating



# Granite Glass

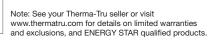
A coarse grained arrangement with surface detail over the entirety of glass.

#### Glass Privacy Rating

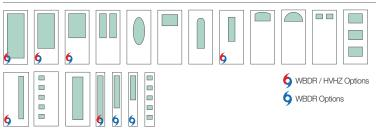








Glass Shapes: Fiber-Classic. / Smooth-Star. / Profiles... / Traditions / Pulse.



# Divided Lites Enhancing beauty with decorative appeal.

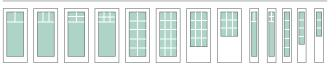
Enhance the beauty of any home with a variety of divided lite options for entry and patio doors. Coordinate with the home's window patterns for a cohesive look and increased curb appeal. Choose from Colonial, Craftsman or Prairie styles to suit the home's architectural details. Available glass options include elegant privacy, energy-efficient Low-E and clear glass.

### Simulated Divided Lites (SDLs) with Grilles Between Glass (GBGs)



- SDL bars are adhered to the interior and exterior panes of tempered glass.
- SDL bars layered over GBGs create a more authentic divided lite look.
- Wood-grained or smooth textures can be stained or painted to complement the door and home.
- We recommend applying SDLs over bronze GBGs with flat bars to achieve the most authentic divided lite look.

Available Grid Patterns

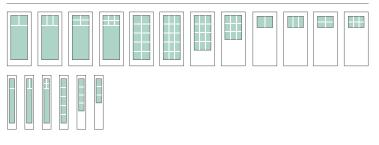


#### Simulated Divided Lites



- SDL bars are adhered to the interior and exterior panes of tempered glass.
- Wood-grained or smooth textures can be stained or painted to complement the door and home.

Available Grid Patterns



# **Divided Lites**

#### Grilles Between Glass



**Contour & Flat Bar Options** 



### **Removable Wood Grilles**



# **Fixed Grilles**



- Thermally sealed between two panes of tempered glass.
- Get a divided lite look with the convenience of a smooth, easy-to-clean glass surface.
- Choose contour bars for a traditional look or flat bars for contemporary appeal.

**Standard Color Options** 



Available Grid Patterns





6 6 WBDR / HVHZ Options **9** WBDR Options

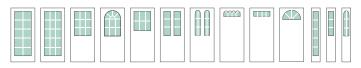
- Snaps on and off the interior pane of tempered glass.
- Easily removable for cleaning.
- Can be stained or painted to complement home décor.

#### Available Grid Patterns

|--|--|

- Molded as part of the lite frame on the interior and exterior panes of tempered glass.
- Can be stained or painted to complement home décor.

#### Available Grid Patterns



# Impact-Rated Glass

Therma-Tru's Impact-rated glass meets high-wind and coastal region codes and regulations, offering excellent performance in extreme weather conditions while providing added protection.

- Used for products in high-wind and coastal applications, Therma-Tru measures the resistance of the glass to flying debris by firing a 2" x 4" wood stud at a speed of 34 mph to help prevent damage inside the home from severe weather.
- Available for 15 decorative glass options, as well as privacy and clear glass.
- Impact Lip-lite frame is constructed of aluminum for superior durability.
- Special laminated glass construction helps protect the interior of the home.
- Tested to meet code requirements in high-wind and coastal areas, including parts of Florida, Texas and the Carolinas.\*
- Some glass and door configurations are available for use in High Velocity Hurricane Zone (HVHZ) and Wind-Borne Debris Regions (WBDR).
- Designed to withstand wind forces up to 195 mph (DP-65) for high-wind and coastal applications when paired with an approved Therma-Tru HVHZ Impact-rated door.\*\* Able to withstand wind forces up to 167 mph (DP-50) in a Therma-Tru non-HVHZ Impact-rated door.



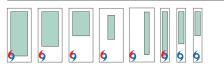
#### Therma-Tru. Impact Lip-Lite Frame

The Therma-Tru Impact Lip-lite frame features durable, paintable aluminum construction with an attractive scrolled profile for a thin, sleek appearance and a screw channel cover to hide unsightly screws.

#### Available Door Collections



Glass Shapes



- WBDR / HVHZ Options This symbol identifies glass that is available for use in Wind-Borne Debris Regions and the High-Velocity Hurricane Zone when paired with an approved Therma-Tru door system. Please consult your Therma-Tru seller for more details.
- WBDR Options This symbol identifies glass that is available for use in Wind-Borne Debris Regions when paired with an approved Therma-Tru door system. Please consult your Therma-Tru seller for more details.

\*Must be installed as part of a Therma-Tru door system in compliance with a Therma-Tru Impact-rated product approval. Visit www.thermatru.com for product approvals. Follow weather and news reports in order to assess severe weather situations and obey local authorities' shelter and evacuation orders. No product guarantees safety for persons or property, nor makes any premises hurricane- or impact-proof.

\*\*Impact and structural performance of a single Therma-Tru fiberglass door with a steel plate lining and a Therma-Tru multi-point locking system.



# Internal Blinds

# Internal Blinds

Internal blinds provide the privacy and convenience of a cordless blind enclosed between glass. Control the desired level of light and privacy with the simplicity of a single handle.

- Protected between two panes of tempered glass for enhanced safety and performance.
- With no dangling cords, this is a kid- and pet-friendly choice.
- Blinds remain dust free, and glass is easier to clean than traditional blinds.
- Choose Low-E glass for maximum energy efficiency or standard clear glass.
- Convenient single-hand operator opens, closes and tilts the blinds.
- Privacy bars eliminate visibility into or out of the home, as well as reduce sun glare.

Smooth-Star. Profiles...& Pulse.

Fiber-Classic. Oak Collection

Available Door Collections

Fiber-Classic. Mahogany Collection.

**Glass Shapes** 



Single-Hand Operator
 Privacy Bar



# **Energy Efficiency**

In any region or climate, energy efficiency is key. More than 80% of Therma-Tru. door and glass options are ENERGY STAR® gualified and National Fenestration Rating Council (NFRC) certified, helping save money on energy costs.

- Most Therma-Tru decorative glass features triple-pane construction, creating an exceptional thermal and acoustical barrier.
- п Factory-coated Low-E glass comes standard for Classic-Craft, and Pulse, and is also available as an option for Fiber-Classic, Smooth-Star, and Steel clear glass, to deliver exceptional energy efficiency.

# Flush-Glazed Glass

Glass built directly into the door during the manufacturing process eliminates the need for a lite frame and provides a high-performance weather seal.

- All Classic-Craft. sidelites are manufactured with flush-glazed glass.
- Select Classic-Craft, Fiber-Classic and Smooth-Star doors have flush-glazed glass options.
- Flush-glazed glass features clean lines and eliminates the need for screw plugs.
- Backed by a Warranty Rider that provides protection in case of accidental glass breakage during residential and multi-family construction or installation.

# Quality Testing

We put our glass through multiple rigorous tests to help ensure it will live up to even the toughest quality and performance expectations.

Slam Test: Glass-fitted door is opened and closed repeatedly. Our slam tests are performed to commercial standards, which are stricter than what is required for residential use, to help ensure the durability and performance of the glass and door.

Frost Point Test: We expose our glass to weather-like conditions to help verify that it does not allow moisture and condensation to get trapped inside, helping to preserve the beauty and quality of the glass.

# Lifetime Limited Warranty

We place a lot of emphasis on achieving the highest level of customer satisfaction. That's why Therma-Tru<sub>\*</sub> fiberglass door systems carry a lifetime limited warranty. Should any issues arise during or after installation, we'll address them in a professional, timely manner.






In cold weather, Low-E glass can help reduce the loss of heat by reflecting the heat back inside the home.



In warm weather, Low-E glass reflects the sun's rays off of the glass helping to keep the the horr



# Special Quote Program

# Special Quote Program

Don't sacrifice the look you want. In addition to thousands of standard glass choices, we offer additional glass options through our Special Quote Program to help you find the right look for virtually any home.



#### **Privacy Glass**

Achieve the desired look and level of privacy with additional options, including white-frosted glass shown above.





#### **Divided Lites**

Match various window patterns and home styles with additional grid patterns and color options.



Texas Star with Standard Brushed Nickel Caming



Texas Star with Special Quote Black Nickel Caming

#### **Caming Colors**

Pair black nickel, brushed nickel or brass caming with any decorative glass design to complement home hardware and fixtures.

# 6'8" Doorglass & Sidelites

Glass Size	25" x 66"	25" x 51"	25" x 51" A	10" x 51"	10" x 51" A	25" x 42"	25" x 42" A	25" x 42" A	25" x 35"	15" x 38"	26" x 18"	10" x 42"	10" x 8"	
Villager	▼◆▲●	▼▲●				••			▼▲●					
Homeward	▼◆▲●	▼▲●				••			▼▲●					
Arcadia	▼◆▲●	▼▲●	•	•	•	▲ ♦			▼▲●	▼▲				
Augustine.	<b>**</b>	▼●	•			••	••	••						
Ashurst	<b>**</b>	▼●	•	▼	•	••			•	▼		•		
Bella	▼◆▲●	▼▲●	•			••			▼▲●	▼▲				
Arborwatch	▼◆▲●	▼▲●				••			▼▲●					
Borrassa	<b>**</b>	▼●	•			••	•	•						
Provincial	<b>*A•</b>	<b>A</b> •				•			<b>A</b> •	<b></b>				
Longford	<b>**</b>	▼●	•	•	•	••			▼●	▼		•		
Cambridge	<b>*A•</b>	<b>A</b> •				•			<b>A</b> •	<b></b>		<b></b>		
Zaha	<b>**</b>	▼●	•			••								
Lucerna	▼◆▲●	▼▲●	•			••			▼▲●	▼▲		▼▲		
Privacy Glass	▼◆▲●	▼▲●	•			••			▼▲●					
Low-E Glass	▼♦▲●	▼▲●	•	▼	•	••			▼▲●			VA		

Classic-Craft. Glass

# 8'0" Doorglass & Sidelites

Glass Size	25" x 66"	25" x 51"	25" x 51" A	25" x 51" A	31" x 51" A	15- <sup>3</sup> /4" x 56- <sup>1</sup> /2"	26" x 18"	8" x 45"	8" x 80"
Villager	▼▲●	••							
Homeward	▼▲●	••					-		
Arcadia	▼▲●	•	•			<b></b>			▼◆▲●
Augustine	<b>**</b>	<b>**</b>	<b>**</b>	••	••				
Ashurst	▼●	••	••	••					<b>**</b>
Bella	▼▲●	••							▼◆▲●
Arborwatch	▼▲●	••							■▼◆▲●
Borrassa	▼●	••	•	•	••				•
Provincial	<b>A</b> •	••				<b></b>			•▲●
Longford	▼●	••							<b>**</b>
Cambridge.	<b>A</b> •	••				<b></b>			•▲●
Zaha	▼●	••	••	••					<b>**</b>
Lucerna	▼▲●	••	••	••					▼◆▲●
Privacy Glass	▼▲●	••	••	••					
Low-E Glass	VAO	••	••	••				<b></b>	■▼◆▲●

8" x 66"	8" x 52"	8" x 45"	8" x 35"	8" x 41"	8" x 18"
<b>T</b> + <b>A</b> 0	•	<b></b>	<b></b>	▼▲	
<b>*</b>	•			<b>•</b>	
<b>*</b> * <b>A</b> •	▼			▼▲	
■▼ <b>◆</b> ▲● ▼					
<b>*A•</b>	▼	<b></b>	<b></b>	▲ ▼	
<b>*</b> *•	• 	<b></b>	<b></b>		
<b>T+0</b>	▼ ▼				
	• •		_		
	▼	<b></b>	<b></b>	VA	

#### Key

American Style Collection...

- Mahogany Collection...
- Rustic Collection<sub>™</sub>
- ▲ Oak Collection...
- Canvas Collection.

Please consult your Therma-Tru® seller for complete glass shape, size, caming and door style options.

#### Transoms

	$\square$		C						
Glass Size	12" x 36" x 12"	14" x 36" x 14"	12" x 36" x 12"	14" x 36" x 14"	12" x 36" x 12"	14" x 36" x 14"	36"	12"	14"
Villager									
Homeward									
Arcadia	▼▲	▼▲	▼▲●	▼▲●	▼▲●	▼▲●	▼▲●		
Ashurst	•	•	▼●	▼●	<b>▼●</b>	▼●	▼●		
Bella	▼▲	▼▲	▼▲●	▼▲●	▼▲●	▼▲●			
Arborwatch									
Provincial	<b></b>		<b>A</b>	<b>A</b> •	<b>A</b> •	<b>A</b> •	<b>A</b> •		
Longford	•	•	▼●	▼●	▼●	▼●	<b>▼●</b>		
Cambridge	<b></b>	<b></b>	<b>A</b> •	<b>A</b> •	<b>A</b> •	<b>A</b> •	<b>A</b> •		
Zaha	<b>*</b>	<b>*</b>			<b>*</b> *•	<b>*</b>			
Lucerna	<b>*</b> * <b>*</b>	<b>*</b> * <b>*</b>	<b>*</b> * <b>*</b>	<b>*</b> * <b>*</b>	▼♦▲●	<b>*</b> * <b>A</b> •	<b>*</b> * <b>*</b>		
Low-E Glass	▼▲●	▼▲●	▼▲●	▼▲●	▼♦▲●	<b>*</b> * <b>A</b> •	<b>*</b> * <b>*</b>	•	•

# 6'8" Doorglass & Sidelites

Glass Size	22" x 64"	22" x 47"	22" x 36"	22" x 36" R	8" x 36"	8" x 36" R	16" x 40"	20" x 56"	21" x 15"	8" x 42"	8" x 36"	22" x 10"	22" x 10" R	
Blackstone	▼▲*♪	▼▲*♪	▼▲*♪		<b>*</b>		▼▲*♪			▼▲*♪	▲*		ĺ	
Crystalline	▼▲*♪	▼▲*♪	▼▲*♪	*)	<b>*</b>	•				▼▲*♪	<b>*</b>		<b>A</b> *)	
Sedona	▼▲*♪	▼▲*♪	▼▲*♪		▲*▶				▼*	▼▲*♪	▲*			
Salinas	▼▲*♪	▼▲*♪	▼▲*♪	*)	▲*▶					▼▲*♪	▲*			
Element	▼▲*♪													
Maple Park.	▼▲*♪	▼▲*♪	▼▲*♪		▲*▶				▼*	▼▲*♪	▲*	▼▲*♪		
Avonlea	▼▲*♪	▼▲*♪	▼▲*♪		▲*▶		▼▲*♪			▼▲*♪	▲*			
Saratoga	▼▲*♪	▼▲*♪	▼▲*♪		▲*▶				▼*	▼▲*♪	▲*	▼▲*♪		
Arden.	▼▲*♪	▼▲*♪	▼▲*♪		▲*▶		▼▲*♪			▼▲*♪	▲*			
Texas Star	▼▲*♪	▼▲*♪	▼▲*♪		<b>*</b>		▼▲★♪				▲*			
Wellesley	▼▲*♪	▼▲*♪	▼▲*♪		▲*▶		▼▲*♪			▼▲*♪	▲*	▼▲*♪		
Concorde	▼▲*♪	▼▲*♪	▼▲*♪	*)	<b>*</b>	•	▼▲*♪	*)		▼▲*♪	▲*	▼▲*♪	<b>*</b>	
Kensington	▼▲*♪	▼▲*♪	▼▲*♪		▲*▶		▼▲*♪			▼▲*♪	▲*			
Crystal Diamonds	▼▲*♪	▼▲*♪	▼▲*♪		▲*▶	•	▼▲*♪	*)		▼▲*♪	▲*		▲*)	
Axis	▼▲*♪	▼▲*♪	▼▲*♪		▲*)				▼*		▲*			
Bevelline	▼▲		▼▲		<b></b>									
Frosted Images.	▼▲*♪	▼▲*♪	▼▲*♪	*)	▲*)		▼▲*♪	•			<b>*</b>		<b>A</b> *)	
Screen Vented			*)											
Privacy Glass	▼▲*♪	▼▲*♪	▼▲★♪		<b>*</b>		▼▲*♪		▼*	▼▲*♪	▲*	▼▲*♪	<b>A</b> *)	

# 8'0" Doorglass & Sidelites

Glass Size	22" x 80"	22" x 64"	22" x 47"	21" x 15"	8" x 36"	22" x 10"	21" x 15"	8" x 80"	8" x 6"	16" x 64"	8" x 80"	7" x 64"	8" x 47"	8" x 6"
Blackstone	▼▲*	▲*	▼▲*♪		<b>*</b>			+			▼▲*♪	▼▲*	▼▲*	
Crystalline	▼▲*	▲*	▼▲*♪		▲*			+			▼▲*♪	▼▲*	▼▲*	
Sedona	▼▲	▲*	▼▲*♪	*	▲*			+			▼▲*♪	▼▲*	▼▲*	
Salinas	▼▲*	▲*	▼▲*♪		▲*			+			▼▲*♪	▼▲*	▼▲*	
Element		▲*						+				▼▲*		
Maple Park.		▲*	▼▲*♪	*	▲*	▼▲*♪		+				▼▲*	▼▲*	
Avonlea.		▲*	▼▲*♪		▲*			+				▼▲*	▼▲*	
Saratoga		▲*	▼▲*♪	*	<b>*</b>	▼▲*♪		+			▼▲*♪	▼▲*	▼▲*	
Arden.		▲*	▼▲*♪		<b>*</b>			+				▼▲*	▼▲*	
Texas Star		▲*	▼▲*♪		<b>*</b>			+				▼▲*	▼▲*	
Wellesley	▼▲*	▲*	▼▲*♪		<b>*</b>	▼▲*♪					▼▲*♪	▼▲*	▼▲*	
Concorde	▼▲*	▲*	▼▲*♪			▼▲*♪					▼▲*♪	▼▲*	▼▲*	
Kensington		▲*	▼▲*♪		<b>*</b>							▼▲*	▼▲*	
Crystal Diamonds		▲*	▼▲*♪		▲*			+				▼▲*	▼▲*	
Axis	▼▲*♪	▲*	▼▲*♪	*	▲*		+	+	+	+	▼▲*♪	▼▲*	▼▲*	+
Bevelline												▼▲		
Frosted Images.	▼▲*	▲*	▼▲*♪		<b>*</b>						▼▲*♪	▼▲*		
Privacy Glass	▼▲*♪	▲*	▼▲*♪	*	▲*	▼▲*♪	+	+	+	+	▼▲*♪	▼▲*	▼▲*	+

8" x 6"	21" x 15"	7" x 64"	8" x 6"	16" x 64"	7" x 64"	8" x 47"	8" x 36"	8" x 36" R	8" x 44"	8" x 6"	8" x 6"
		+			▼▲*▶+	▼▲*	▼▲*♪				
▼▲*♪		+			▼▲*▶+	▼▲*♪	▼▲*♪	•	▼▲*♪	•	
		+			▼▲*▶+	▼▲*♪	▼▲*♪				
		+			▼▲*▶+	▼▲*♪	▼▲*♪				
		+			▼▲*▶+						
		+			▼▲*▶+	▼▲*♪	▼▲*♪				
		+			▼▲*♪+	▼▲*♪	▼▲*♪				
		+			▼▲*♪+	▼▲*	▼▲*♪				
		+			▼▲*♪+	▼▲*♪	▼▲*♪				
		+			▼▲*)+	▼▲*♪	▼▲*♪				
					▼▲*♪	▼▲*♪	▼▲*♪				
					▼▲*♪	▼▲*♪	▼▲*♪	*)	▼▲*♪		
 					▼▲*♪	▼▲*	▼▲*♪				
		+			▼▲*♪+	▼▲*♪	▼▲*♪	*)	▼▲*♪		
▼▲*♪	+	+	+	+	▼▲*♪+	▼▲*♪	▼▲*♪			•	+
					<b>▼▲</b>		<b>V</b> A				
 					▼▲*♪	*	▼▲*♪	*)			
▼▲*)	+	+	+	+	▼▲*♪+	▼▲*	▼▲*♪				+

#### Transoms

Glass Size	12" x 36" x 12"	14" x 36" x 14"	12" x 36" x 12"	14" x 36" x 14"	12" x 36" x 12"	14" x 36" x 14"	36"	12"	14"		
Blackstone	▼▲*♪	▼▲*♪			▼▲*♪						
Crystalline	▼▲*♪	▼▲*♪	▼▲*♪	▼▲*♪	▼▲*♪	▼▲*♪	▼▲*♪	▼▲*♪	▼▲*♪		
Sedona			▼▲*♪	▼▲*♪	▼▲*♪	▼▲*♪					
Salinas					▼▲*♪						
Element					▼▲*♪						
Maple Park.					▼▲*♪	▼▲*♪					
Avonlea					▼▲*♪	•					
Saratoga					▼▲*♪	▼▲*	▼▲★♪				
Arden					•	▼▲*♪					
Wellesley	▼▲*♪	▼▲*♪			▼▲*♪		▼▲★♪				
Concorde	▼▲*♪	▼▲*♪			▼▲★♪	▼▲*♪					
Kensington					▼▲*♪	▼▲*♪					
Axis					▼▲*♪	▼▲*♪					

#### Key

- ▼ Fiber-Classic<sub>®</sub> Mahogany Collection...
- ▲ Fiber-Classic<sub>®</sub> Oak Collection...
- Smooth-Star
- Profiles... & Traditions Steel
- Pulse<sub>
  </sub>
   ■

Please consult your Therma-Tru. seller for complete glass shape, size, caming and door style options.

#### **Inspirational Designs**

 With various glass colors, textures, shapes and caming options – designed with varying home styles in mind – Therma-Tru's glass portfolio helps create a stunning look to enhance any entryway.

#### **Engineering Expertise**

- We have decades of experience and technical know-how in creating seamless glass and high-performing door systems.
- Rigorous testing and evaluation helps ensure the glass and complete door system meet our high quality and performance standards.
- We back our glass with a lifetime limited warranty when installed in a Therma-Tru fiberglass door system.

#### Market Knowledge

- Our continual market research uncovers glass styles that meet the building needs of our customers, and the look and performance expectations of the homeowner.
- Our glass designs are highly rated in consumer preference and expand your ability to sell more glass in the market to satisfy customer needs.
- Therma-Tru is constantly working to understand changing building regulations and code compliance to provide products that meet or exceed industry standards.

#### **Portfolio Breadth**

- Our 29 decorative glass designs, and four privacy glass options, complement various home styles and homeowner desires.
- Divided lite options can complement the windows and architectural style of a home.
- Internal blinds provide privacy without hassles or safety concerns.
- Low-E glass offers outstanding energy efficiency, and more than 80% of Therma-Tru door and glass options are ENERGY STAR<sup>®</sup> qualified.



#### www.thermatru.com

1-800-THERMA-TRU (843-7628) 1750 Indian Wood Circle Maumee, OH 43537



Bottom Left: Classic-Craft Canvas Collection, Zaha Glass, Door – CCV1843 Bottom Right: Concorde Glass



©2015 Therma-Tru Corp. All rights reserved. THERMA-TRU and the Therma-Tru Logo are trademarks of Therma-Tru Corp. Registered trademarks are registered in the U.S. and may be registered internationally. Therma-Tru Corp. is an operating company of Fortune Brands Home & Security, Inc. ENERGY STAR is a government program that helps consumers protect the environment through superior energy efficiency and is a registered trademark of the U.S. Department of Energy and the U.S. Environmental Protection Agency. Part #MAFGLASS15 MTZT / REV JAN 2015